Monthly





USD

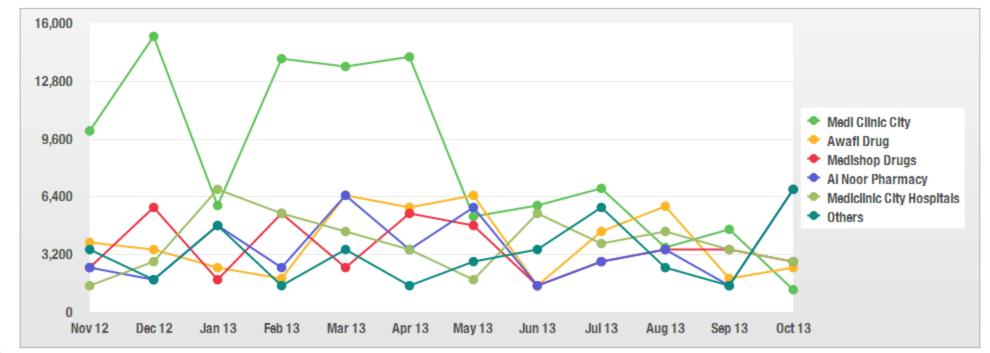
Units

Dashboard

Pharmacy Performance				
Growing	Degrowing	Flat		
30 \$ 1,24,300	90 \$ 24,300	6		

Brand Performance ACH:4 PPG: -89					
BRAND	Target	Actual	DELTA		
GINULAIR	53,155	2,007	-51,078		
Total	57,505	2,077	-55428		

Sales Rep









	MTH		QTR		STD		YTD	
YTD	PPG %	ACH						
Singulair	789	458	789	789	458	789	789	789

0ct

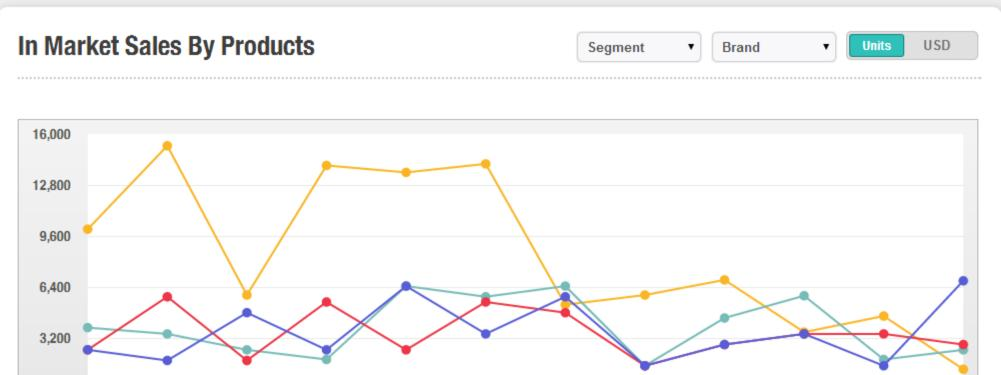
Nov



Feb

Jan

Mar



	MTH		QTR		STD		YTD	
Product	PPG %	ACH						
Singular 10Mg Tabs 28s	-78	8	-78	8	-23	22	-23	22
Singular Paed Granules 4Mg 28s	-95	2	-95	2	19	33	19	33
Singular 5Mg Tabs 28s	-93	3	-93	3	-13	30	13	30
Singular 4Mg Tablets 28s	-105	-2	-105	-2	-13	28	-13	28
Total	-89	4	-89	4	-10	25	10	25

Jun

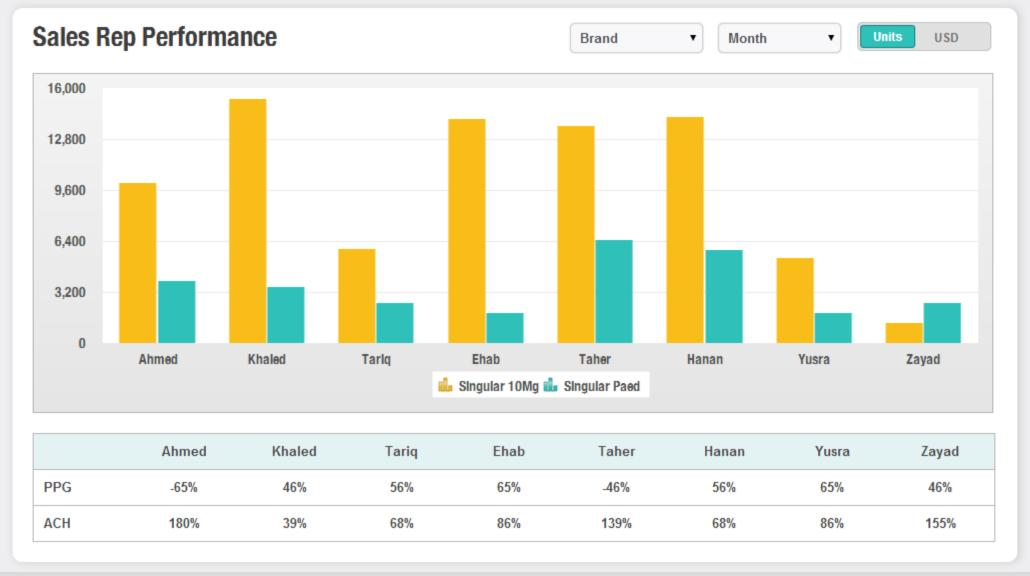
◆ Singular 10Mg ◆ Singular Paed ◆ Singular 5Mg ◆ Singular 4Mg

May

Jul

Aug







Forecasting & Target Target Distribution Options Reports D Reports



Pharmacies



Sales Rep

Brand

SKU

Units

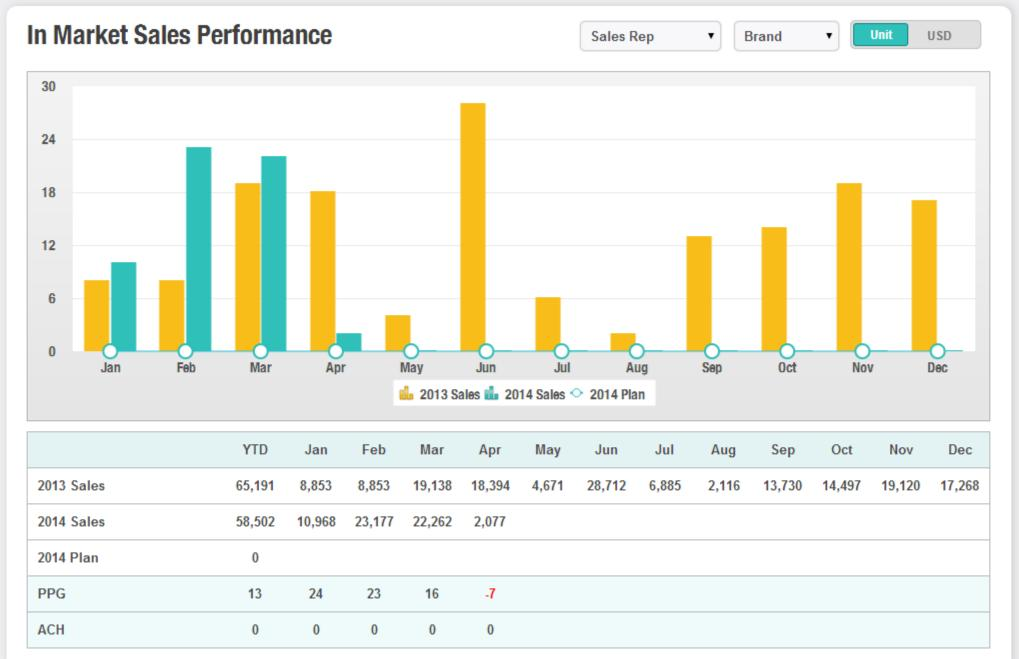
USD PPG

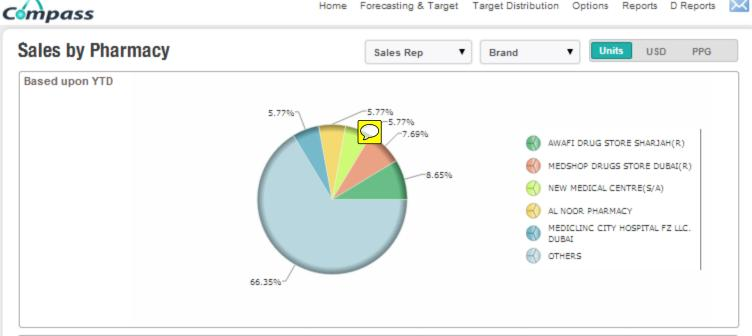
	MTH	QTR	STD	YTD
Pharmacy	Units	Units	Units	Units
AWAFI DRUG STORE SHARJAH(R)	78	80	50	80
MEDSHOP SRUGS STORE DUBAKR)	0	0	5175	5175
NEW MEDICAL CCENTRE(S/A)	-300	-200	4400	5000
AL NOOR PHARMACY	900	700	3250	4500
MEDICLINIC CITY HOSPITAL FZ LLC DUBAI	0	0	20	80
BAIT AL SHIFA NEW PHARMACY DEIRA(R)	370	234	200	400
THE MEDICINE SHOPPE DRUG STORE LLC	60	-60	1678	47
ALPHAMED STORE(R)	88	88	1985	3456
UNITED MEDICAL SUPPLIES-UNIMED(Z)	-50	-50	2146	2146
HAWI DRUG EQUIPMENT(R)	0	50	95	12
ZULEKHA HOSPITAL LLC DEIRA(R)	330	95	95	234
Total	5000	3000	3500	2500

☆ 6









MTH	QTR	STD	YTD
Units	Units	Units	Units
0	0	5175	5175
-300	-300	4400	4400
900	900	3250	3250
0	0	2780	2780
370	370	2615	2615
1107	1107	40282	40282
2077	2077	58502	58502
	Units 0 -300 900 0 370 1107	Units Units Units Units Units Units Units Units Units	Units Units Units 0 0 5175 -300 -300 4400 900 900 3250 0 0 2780 370 370 2615 1107 1107 40282

View Un-Allocated Pharmacy

View-All

